



A most versatile nickelchromium-molybdenum-tungsten alloy available today with improved resistance to both uniform and localized corrosion as well as to a variety of mixed industrial chemicals. The C-22 alloy exhibits superior weldability and is used as overalloy filler wire and weld overlay consumables to improve resistance to corrosion.

#### Contents

Principal Features	3
Laboratory Corrosion Tests	4
Field Evaluation	5
Typical Applications	6
Aqueous Corrosion Data	8
Resistance to Localized Attack	10
Thermal Stability	11
Isocorrosion Curves	12
Physical Properties	13
Hardness and Impact Strength	14
Tensile Data	15
Fabrication	16
Welding	18
Machining	21
Availability	22
Sales Office Addresses	24

## About Haynes International, Inc.

Haynes International, Inc., was founded in 1912 by Elwood Haynes, an inventor of some of the first cobalt-based alloys. The company has relied on a strong technology base ever since.


HASTELLOY<sup>®</sup> alloys are known throughout the chemical process industry as the premier corrosion resistant materials. HAYNES<sup>®</sup> high-temperature alloys are equally well known in the aerospace field for their unique heat-resistance qualities. Both of these groups of alloys were developed and perfected in Kokomo, Indiana.

Haynes International is stocked to respond immediately to virtually any high performance alloy requirement. The company's technical backup and applications knowledge are unsurpassed.

## HASTELLOY® C-22® alloy Excels in Pitting Resistance

HASTELLOY<sup>®</sup> C-4 alloy

HASTELLOY C-22 alloy HASTELLOY HAYNES<sup>®</sup> C-276 alloy 625 alloy



Samples were subjected to a solution of 11.5%  $H_2S0_4,$  1.2% HCl, 1% FeCl<sub>3</sub> AND 1% CuCl<sub>2</sub>. Solutions for coupons 625 and C-4 were at 102°C, while C-276 and C-22 were at 125°C.

## PRINCIPAL FEATURES

### Outstanding Corrosion Resistance

HASTELLOY® C-22® alloy is a versatile nickel-chromiummolybdenum-tungsten alloy with better overall corrosion resistance than other Ni-Cr-Mo alloys available today, including HASTELLOY C-276 and C-4 allovs and allov 625. C-22 allov has outstanding resistance to pitting, crevice corrosion, and stress corrosion cracking. It has excellent resistance to oxidizing aqueous media including wet chlorine and mixtures containing nitric acid or oxidizing acids with chloride ions. Also, C-22 alloy offers optimum resistance to environments where reducing and oxidizing conditions are encountered in process streams. Because of such versatility it can be used where "upset" conditions are likely to occur or in multi-purpose plants.

C-22 alloy has exceptional resistance to a wide variety of chemical process environments, including strong oxidizers such as ferric and cupric chlorides, chlorine, hot contaminated solutions (organic and inorganic), formic and acetic acids, acetic anhydride, and seawater and brine solutions. C-22 alloy resists the formation of grain-boundary precipitates in the weld heat-affected zone. thus making it suitable for most chemical process applications in the as-welded condition.

#### **Product Forms**

C-22 alloy is available in most common product forms: plate, sheet, strip, billet, bar, wire, covered electrodes, pipe, and tubing.

Wrought forms of this alloy are furnished in the solution heattreated condition unless otherwise specified.

#### Applications

Some of the areas of use for

- C-22 alloy are:
- Acetic Acid/Acetic Anhydride
- Acid Etching
- Cellophane Manufacturing
- Chlorination Systems
- Complex Acid Mixtures
- Electro-Galvanizing Rolls
- Expansion Bellows
- Flue Gas Scrubber Systems
- Geothermal Wells
- HF Furnace Scrubbers
- Incineration Scrubber Systems
- Nuclear Fuel Reprocessing
- Pesticide Production
- Phosphoric Acid Production
- Pickling Systems
- Plate Heat Exchangers
- Selective Leaching Systems
- SO<sub>2</sub> Cooling Towers
- Sulfonation Systems
- Tubular Heat Exchangers
- Weld Overlay-Valves

#### Field Test Program

Samples of C-22 alloy are readily available for laboratory or inplant corrosion testing. Analysis of corrosion resistance of the tested material can also be performed and the results provided to the customer as a free technical service. Test C-22 alloy and compare. Contact any of the convenient locations shown on the back cover of this brochure for test coupons and information.

#### **Specifications**

HASTELLOY C-22 alloy is covered by ASME Section VIII, Division I. Plate, sheet, strip, bar, tubing, and pipe are covered by ASME specifications SB-574, SB-575, SB-619, SB-622 and SB-626 and by ASTM specifications B-574, B-575, B-619, B-622, and B-626. DIN specification is 17744 No. 2.4602 (all forms), TUV Werkstoffblatt 479 (all forms). C-22 alloy falls within the range of UNS number N06022 but has a more restricted composition for improved performance. These improvements are of such significance that it has been widely patented throughout the world.

# Material Safety Data Sheets

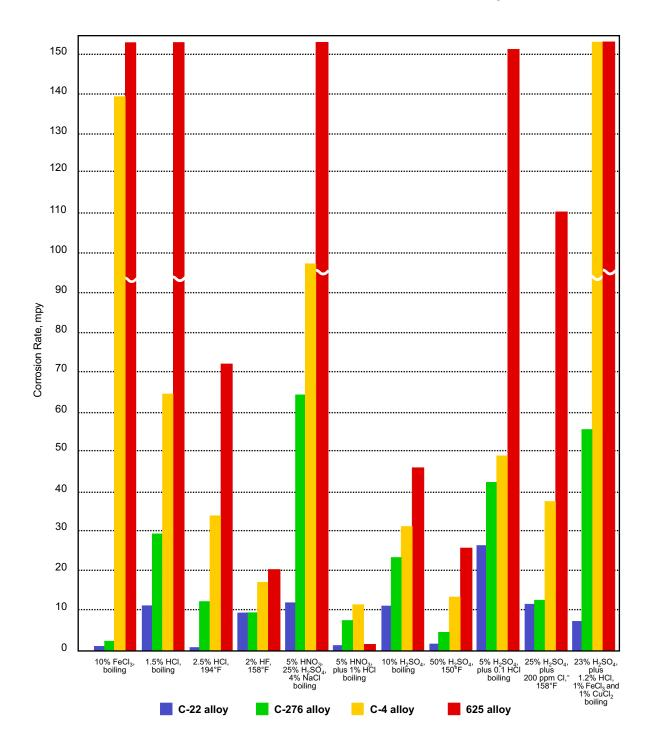
For information concerning material safety data, ask for Material Safety Data Sheets H2071 and H1072.

Nor	minal Cher	mical Cor	mposition	, Weigh	t Percer	nt			
Ni	Со	Cr	Мо	w	Fe	Si	Mn	С	v
56ª	2.5**	22	13	3	3	0.08**	0.50**	0.010**	0.35**

\* The undiluted deposited chemical composition of C-22 alloy covered electrodes has 0.02% carbon and 0.2% Si.

\*\* Maximum a As balance

# Laboratory Corrosion Tests Demonstrate Superiority of HASTELLOY<sup>®</sup> C-22<sup>®</sup> alloy



# Field Evaluations Exhibits Excellent Corrosion Protection

## Chemical Processing Industry

Rea	ctor Vess	sel
10-15% Sulfuric A	vcid + S	Solids/Impurities
212°F (100	°C) — 1	2 Months
	Corrosio	n
	Rate	
	(mpy)	Remarks
316L Stainless Steel	>61	Sample Dissolved
Carpenter 20Cb-3® alloy	>57	Sample Dissolved
Alloy 825	>58	Sample Dissolved
HASTELLOY <sup>®</sup> B-2 alloy	>58	Sample Dissolved
HAYNES <sup>®</sup> 625 alloy	29	Severe Corrosion Attack
HASTELLOY C-276 alloy	28	Severe Corrosion Attack
HASTELLOY C-22® alloy	4.7	Slight Corrosion Attack

## Flue Gas Desulfurization (FGD)

Pulverized Co	oal Fired Unit	
4.8%	Sulfur	
Outlet	Duct	
129°F (54°C	) — 27 Months	
	Depth o	f Attack
	Pitting	Crevice
	(in.)	(in.)
316L Stainless Steel	0.011	0.015
Alloy 904L	0.010	0.005
Jessop JS700 <sup>®</sup> alloy	0.010	0.011
HAYNES 625 alloy	No Attack	0.005
HASTELLOY C276 alloy	No Attack	0.007
HASTELLOY C-22 alloy	No Attack	0.002

## **Refinery Industry**

Co	ke Refine	ry
, N	Vaporizer	
203°F (9	5°C) — 2	Months
	Corrosio	n
	Rate	
	(mpy)	Remarks
316L Stainless Steel	139	Severe Crevice Attack
Carpenter 20Cb-3® alloy	227	Partially Dissolved
Avesta 254 SMO <sup>®</sup> alloy	83	Pitting, Crevice Attack
Allegheny AL-6XN <sup>®</sup> alloy	60	Pitting, Crevice Attack
HAYNES 625 alloy	29	Pitting, Crevice Attack
HASTELLOY C-22 alloy	3.4	Slight Crevice Attack

## Pulp and Paper Industry

Ammonium S	Sulfite-Type Mill	
C-Stag	e Washer	
75°F (24°0	C) — 8 Months	
	Depth	of Attack
	Pitting	Crevice
	(in.)	(in.)
316L Stainless Steel	0.030	0.045
Alloy 904L	0.023	0.029
Avesta 254 SMO alloy	0.015	No Attack
HAYNES 625 alloy	0.005	No Attack
HASTELLOY C-22 alloy	0.002	No Attack

## Chemical Waste Incineration

Industria	al Organic
ench Du	ct
9°C) — 4	I Months
Corrosio	n
Rate	
(mpy)	Remarks
>353	Sample Dissolved
>160	Sample Dissolved
83	Severe Pitting Attack
64	Moderate Pitting Attack
53	Moderate Pitting Attack
27	Slight Pitting Attack
	ench Du 9°C) — 4 Corrosio Rate (mpy) >353 >160 83 64 53

## Chemical Waste Incineration

Ammonia St	ripping Process	
Wast	e Water	
160°F (71	°C) — 3 Months	
	Depth o	f Attack
	Pitting	Crevice
	(in.)	(in.)
Carbon Steel	0.040	0.050
316L Stainless Steel	0.005	0.005
Allegheny AL-6XN alloy	0.005	No Attack
HAYNES 625 alloy	0.004	No Attack
HASTELLOY C-22 alloy	No Attack	No Attack

## TYPICAL APPLICATIONS

This large fabrication of HASTELLOY® C-22® alloy is shown here being readied for shipment to a papermill in the southeast. C-22 alloy was selected for this application after extensive testing in the actual bleach washer environment. It has already given over 10 years of service with no corrosive attack.

Twenty different materials were tested for this hydrofluoric acid prescrubber after the original material failed. C-22 alloy had four times better corrosion resistance than the original material and 20 percent better than the next candidate. The process involves 20 percent HF, 64 percent  $H_2SO_4$  and 16 percent water at 150 to 200°F.





Sleeved electrogalvanizing finishing rolls made of HASTELLOY C-22 alloy are ready for placement in a steel finishing manufacturing line. C-22 alloy helps reduce defects on the rolls which is necessary to produce defect free galvanized steel for the automotive industry. Solid rocket propellant effluents and salt air caused pitting and crevice corrosion attack of stainless steel. C-22 alloy was selected over 19 different alloys for the clamshell bellows after extensive testing. The bellows have been in service for more than 12 years.





## Typical Applications (continued)



Acid pump, fortified with a C-22 alloy sleeve, is still providing excellent service after 9 years in a continuous stainless steel pickling operation. The acid consists of 2 percent hydrofluoric acid, 20 percent hydrochloric acid, and as much as 40 gm/liter of iron, at 170°F.





Conditions were so severe in C-stage bleaching operations at one mill that even C-276 alloy welds were suspect. As a preventive maintenance measure, 3 mm was ground off each weld and replaced with a weld deposit of C-22 alloy. This photo, taken 18 months later, shows the welds virtually unaffected. At this printing, it is still in service after 7 years.

The largest fabrication of HASTELLOY<sup>®</sup> C-22<sup>®</sup> alloy known to-date is shown here being thinsheet lined for exposure in a utility flue-gas desulfurization plant. C-22 sheet is still providing excellent service after 10 years.

C-22 alloy was selected to replace a FRP fan because of its durability and corrosion resistance. This fan will handle the incineration of radioactive and hazardous wastes.



# COMPARATIVE AQUEOUS CORROSION DATA\*

	Concentration		mperature		e Corrosion Ra		
	Weight Percent	۴	(°C)	C-22 <sup>®</sup> alloy	C-276 alloy	C-4 alloy	
Acetic Acid	99	Bo	oiling	Nil	<1	Nil	<1
Ferric Chloride	10	Bo	oiling	1	2	140	7325
Formic Acid	88	Bo	oiling	<1	1	2	9
Hydrochloric Acie	d <u>1</u>	B	oiling	3	13	25	1
	1.5	B	oiling	14	32	64	353
	2	194	(90)	Nil	1	31	Nil
	2	B	oiling	61	51	82	557
	2.5	194	(90)	<1	12	34	72
	2.5	B	oiling	141	85	44	605
	10	В	oiling	400	288	228	642
Hydrochloric Aci	d 1	200	(93)	2	41	-	238
+ 42 g/l Fe <sub>2</sub> (SO <sub>4</sub> )	), 5	150	(66)	2	5	3	2
Hydrochloric Acie	0	158	(70)	59	26	34	123
+ 2% HF							
Hydrofluoric Acic	2	158	(70)	9	9	17	20
	5	158	(70)	14	10	15	16
$P_2O_5$ (Commerci	al 38	185	(85)	2	9	-	1
Grade)	44	240	(116)	21	100	-	23
	52	240	(116)	11	33	-	12
$\overline{P_2O_5}$ +	38	185	(85)	1	12	-	2
2000 ppm Cl							
$P_2O_5 +$	38	185	(85)	7	45	-	9
0.5% HF							
Nitric Acid	10	B	oiling	<1	7	7	<1
	65	B	oiling	134	888	217	21
Nitric Acid +	5	140	(60)	67	207	204	73
6% HF			. ,				
Nitric Acid +	5	В	oiling	12	64	97	713
25% H <sub>2</sub> SO <sub>4</sub> +			÷				
4% NaCl							
Nitric Acid +	5	B	oiling	<1	8	11	1
1% HCI			÷				
Nitric Acid +	5	В	oiling	2	21	26	<1
2.5% HCI			J				
Nitric Acid +	8.8	126	(52)	4	33	114	>10,000
15.8% HCI		-	· /		-		,
-							

\*Average of 4-10 tests. \*\*To convert mils per year (mpy) to mm per year, divide by 40.

Media	Concentration Weight Percent	Test Ten °F	(°C)	C-22 <sup>®</sup> alloy	e Corrosion Ra C-276 alloy	C-4 alloy	625 alloy
Sulfuric Acid	2	150	(66)	Nil	<1	Nil	Nil
	2		piling	5	6	6	6
	5	174	(79)	<1	1	1	<1
	5		piling	9	12	16	16
	10		piling	12	19	25	37
	20	150	(66)	<1	<1	<1	<1
	20	174	(79)	1	3	2	13
	20		piling	33	39	36	91
	30	150	(66)	<1	1	<1	<1
	30	174	(79)	3	4	3	27
	30		biling	64	55	73	227
	40	100	(38)	<1	<1	<1	<1
	40	150	(66)	<1	1	9	1
	40	174	(79)	9	10	15	35
	<u>40</u> 50	174	(38)	<1	Nil	<1	1
	50	150	(66)	1	4	13	25
	50	174	(79)	16	12	25	58
	<u>60</u>	100	(38)	<1	<1	1	<1
	70	100	(38)	Nil	Nil	2	<1
	80	100	(38)	Nil	<1	<1	<1
Sulfuric Acid +	5		biling	26	33	49	151
0.1% HCl	5	DC	iii ig	20	55	43	101
Sulfuric Acid +	5	Bo	oiling	61	49	91	434
0.5% HCl	5	DC	iii ig	01	43	31	-0-
Sulfuric Acid +	10	158	(70)	<1	11	24	121
1% HCl	10	150	(10)			24	121
Sulfuric Acid +	10	194	(90)	94	45	66	326
1% HCl	10	134	(30)	34	45	00	520
Sulfuric Acid +	10	Bo	oiling	225	116	192	869
1% HCl	10	DU	nin ig	225	110	192	009
Sulfuric Acid +	10	Bo	oiling	29	22	26	55
2% HF	10	DC	in ig	29	22	20	00
2% HF Sulfuric Acid +	25	150	(70)	11	12	37	110
	20	158	(70)	11	12	31	110
200 ppm Cl <sup>-</sup> Sulfuric Acid +	<b>7</b> E	De	iling	215	196	100	325
	25	BC	oiling	213	186	182	323
200 ppm Cl <sup>-</sup>	11 E	De	viling	3	40	007	1015
Sulfuric Acid +	11.5	BC	oiling	3	42	837	1815
1.2% HCl +							
1% FeCl <sub>3</sub> +							
1% CuCl <sub>2</sub>			iline	0		0455	0704
Sulfuric Acid +	23	BC	oiling	8	55	2155	2721
1.2% HCl +							
1% FeCl <sub>3</sub> +							
1% CuCl <sub>2</sub> (AST					670	4.42	
Sulfuric Acid +	50	Bo	oiling	40	250	143	23
42 g/l							
$\operatorname{Fe}_{2}(\operatorname{SO}_{4})_{3}(\operatorname{AST}$	MG28A)						

## Comparative Aqueous Corrosion Data\* (continued)

\*Average of 4-10 tests. \*\*To convert mils per year (mpy) to mm per year, divide by 40.

#### Comparative Immersion Critical Pitting and Critical Crevice-Corrosion Temperatures in Oxidizing NaCI-HCI Solution

The chemical composition of the solution used in this test is as follows: 4 percent NaCl + 0.1 percent  $Fe_2(SO_4)_3$ +0.01 M HCl. This solution contains 24,300 ppm chlorides and is acidic (pH2).

corrosion testing, the solution temperature was varied in 5 deg. C increments to determine the lowest temperature at which pitting corrosion initiated (observed by examination at a magnification of 40X) after a

24-hour exposure period (Critical Pitting Temperature), and the lowest temperature at which crevice corrosion initiated in a 100-hour exposure period (Critical Crevice-Corrosion Temperature).

In both pitting and crevice-

	Critical Tempe	Pitting trature		ice-Corrosion erature	
Alloy	°C	°F	°C	°F	
HASTELLOY <sup>®</sup> C-22 <sup>®</sup> alloy	>150	>302	102	212 (Boiling)	
HASTELLOY C-276 alloy	150	302	80	176	
HASTELLOY C-4 alloy	140	284	50	122	
HAYNES <sup>®</sup> 625 alloy	90	194	50	122	
HASTELLOY G-30 <sup>®</sup> alloy	70	158	40	104	
Allegheny AL-6XN <sup>®</sup> alloy	70	158	45	113	
Avesta 254 SMO <sup>®</sup> alloy	60	140	40	104	
FERRALIUM <sup>®</sup> alloy 255	50	122	35	95	
Alloy 904L	45	113	20	68	
Type 317LM Stainless Steel	35	95	15	59	
Alloy 825	25	77	<u>&lt;</u> 5	<u>&lt;</u> 23	
Carpenter 20Cb-3 <sup>®</sup> alloy	25	68	<u>&lt;</u> 5	<u>&lt;</u> 23	
Type 316 Stainless Steel	20	68	<u>≤</u> 5	<u>&lt;</u> 23	

### Comparative Critical Pitting Temperatures in Oxidizing H<sub>2</sub>SO<sub>4</sub>-HCI Solution

The chemical composition of the solution used in this test is as follows: 11.5 percent  $H_2SO_4$ + 1.2 percent HCl+1 percent FeCl<sub>3</sub>+1 percent CuCl<sub>2</sub>. This test environment is a severely oxidizing acid solution which is used

to evaluate the resistance of alloys to localized corrosion. It is considerably more aggressive than the oxidizing NaCl-HCl test. Experiments were performed in increments of solution temperature of 5 deg. C for a 24-hour exposure period to determine the critical pitting temperature, i.e. the lowest temperature at which pitting corrosion initiated (observed at a magnification of 40X).

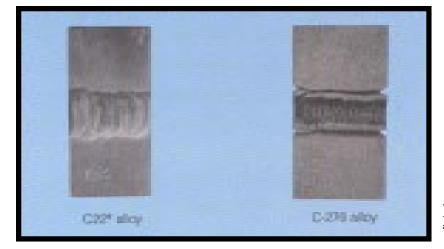
	Critical Temper	-
Alloy	°C	°F
HASTELLOY C-22 alloy	120	248
HASTELLOY C-276 alloy	110	230
HASTELLOY C-4 alloy	90	194
HAYNES 625 alloy	75	167

### Stress-Corrosion Cracking Data in 20.4 Percent Magnesium Chloride for 1 Week

Condition	Test Temperature, 400°F (204°C)	Test Temperature, 450°F (232°C)	Hardness, Rockwell
Mill Annealed	No cracks	No cracks	R <sub>₅</sub> 90
20% Cold Worked	No cracks	No cracks	R <sub>.</sub> 33
50% Cold Worked	No cracks	No cracks	R <sub>c</sub> 43

## THERMAL STABILITY


A practical concern related to an alloy's susceptibility to intergranular corrosion is the heat-affected zone of weldments. Welded test coupons of C-276 and C-22<sup>®</sup> alloys were exposed to an oxidizing sulfuric acid process solution.\* C-276 alloy suffered unusually severe base metal, weld metal, and heataffected zone attack in this particular environment. In fact only one-third of the coupon thickness in the heat-affected zone survived the corrosion test. C-276 alloy is seldom attacked to this degree in other media. There was minimal corrosion attack on the C-22 alloy sample.



\*11% H<sub>2</sub>SO<sub>4</sub>+3.9% Fe<sub>2</sub>(SO<sub>4</sub>)<sub>3</sub> + other chemicals at 302°F (150°C) and overpressurized with  $0_2$ .

### Corrosion-Resistant Weld Filler Metal

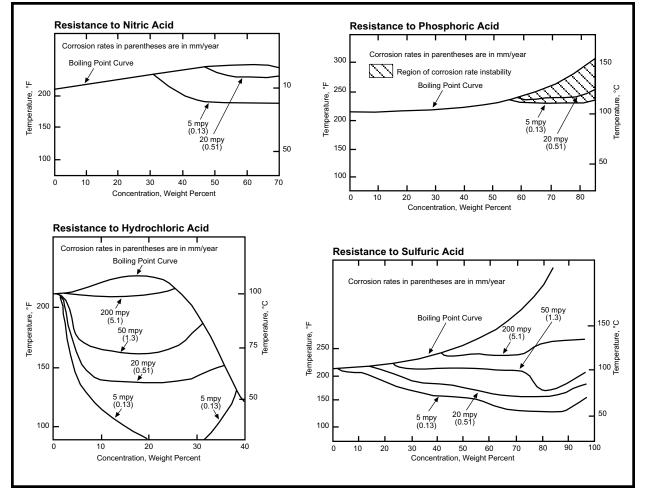
Many corrosion failures are associated with welds. Reliable, cost effective and practical solutions to corrosion weld problems involve the use of HASTELLOY C-22 filler metal. Tests were conducted at the Los Alamos National Laboratory, New Mexico, in a simulated incinerator off-gas scrub solution for 39 days. Alloy 625 suffered severe base metal and weld metal attack in this particular environment. Moderate attack of the base metal was observed on AL-6XN alloy. C-22 alloy exhibited no corrosion attack of the weld metal and base metal.



3M NaCl+0.1M FeCl₃+0.1M NaF 167°F (75°C), pH = 1						
Alloy Corrosion Rate						
Dase Metal		(,				
625	625	100				
625	C-22	94				
C-22	C-22	0.17				
625 base	625 base	C-22 base				
625 weld	C-22 weld	C-22 weld				

## **ISOCORROSION DIAGRAMS\***

The isocorrosion diagrams shown on this page were plotted using data obtained in laboratory tests in reagent grade acids. These data should be used only as a guide. It is recommended that samples be tested under actual plant conditions.



\*All test specimens were heat-treated at 2050°F (1121°C), rapid quenched and in the unwelded condition.

# AVERAGE PHYSICAL PROPERTIES

Physical Property	Temp., °F	British Units	Temp., °C	Metric Units
Density	75	0.314 lb/in. <sup>3</sup>	24	8.69 g/cm. <sup>3</sup>
Melting Temperature Ran	ge 2475-2550		1357-1399	
Electrical Resistivity	75	44.8 microhm-in.	24	1.14 microhm-n
	212	48.3 microhm-in.	100	1.23 microhm-n
	392	48.7 microhm-in.	200	1.24 microhm-n
	572	49.3 microhm-in.	300	1.25 microhm-n
	752	49.6 microhm-in.	400	1.26 microhm-n
	932	49.9 microhm-in.	500	1.27 microhm-n
	1112	50.2 microhm-in.	600	1.28 microhm-n
Mean Coefficient of	75-200	6.9 microinches/in°F	24-93	12.4 x 10⁻⁰ m/m-ł
Thermal Expansion	75-400	6.9 microinches/in°F	24-204	12.4 x 10 <sup>-6</sup> m/m-ł
	75-600	7.0 microinches/in°F	24-316	12.6 x 10⁻⁰ m/m-ł
	75-800	7.4 microinches/in°F	24-427	13.3 x 10 <sup>-6</sup> m/m-ł
	75-1000	7.7 microinches/in°F	24-538	13.9 x 10 <sup>-6</sup> m/m-ł
	75-1200	8.1 microinches/in°F	24-649	14.6 x 10 <sup>-6</sup> m/m-ł
	75-1400	8.5 microinches/in°F	24-760	15.3 x 10 <sup>-6</sup> m/m-ł
	75-1600	8.8 microinches/in°F	24-871	15.8 x 10 <sup>-6</sup> m/m-ł
	75-1800	9.0 microinches/in°F	24-982	16.2 x 10 <sup>-6</sup> m/m-ł
Thermal Diffusivity	70	0.004 in. <sup>2</sup> /sec.	21	2.7 x 10 <sup>-6</sup> m <sup>2</sup> /s
	212	0.005 in. <sup>2</sup> /sec.	100	3.0 x 10 <sup>-6</sup> m <sup>2</sup> /
	392	0.005 in. <sup>2</sup> /sec.	200	3.5 x 10 <sup>-6</sup> m <sup>2</sup> /
	572	0.006 in. <sup>2</sup> /sec.	300	3.9 x 10 <sup>-6</sup> m <sup>2</sup> /
	752	0.007 in. <sup>2</sup> /sec.	400	4.2 x 10 <sup>-6</sup> m <sup>2</sup> /
	932	0.007 in. <sup>2</sup> /sec.	500	4.6 x 10 <sup>-6</sup> m <sup>2</sup> /
	1112	0.007 in. <sup>2</sup> /sec.	600	4.8 x 10 <sup>-6</sup> m <sup>2</sup> /
Thermal Conductivity	118	70 Btu-in./ft. <sup>2</sup> hr°F	48	10.1 W/m-ł
	212	77 Btu-in./ft. <sup>2</sup> hr°F	100	11.1 W/m-ł
	392	93 Btu-in./ft. <sup>2</sup> hr°F	200	13.4 W/m-ł
	572	108 Btu-in./ft. <sup>2</sup> hr°F	300	15.5 W/m-ł
	752	121 Btu-in./ft. <sup>2</sup> hr°F	400	17.5 W/m-ł
	932	135 Btu-in./ft. <sup>2</sup> hr°F	500	19.5 W/m-I
	1112	148 Btu-in./ft. <sup>2</sup> hr°F	600	21.3 W/m-ł
Specific Heat	126	0.099 Btu/lb°F	52	414 J/Kg-I
	212	0.101 Btu/lb°F	100	423 J/Kg-I
	392	0.106 Btu/lb°F	200	444 J/Kg-I
	572	0.110 Btu/lb°F	300	460 J/Kg-I
	752	0.114 Btu/lb°F	400	476 J/Kg-I
	932	0.116 Btu/lb°F	500	485 J/Kg-I
	1112	0.123 Btu/lb°F	600	514 J/Kg-ł

## Average Dynamic Modulus of Elasticity

		Test Temperature		Average Dynamic Modulus of Elasticit	
Form	Condition	°F	(°C)	10 <sup>6</sup> psi	GPa
Plate	Heat-treated	Room		29.9	(206)
	at 2050°F	200	(93)	29.4	(203)
	(1121°C)	400	(204)	28.5	(196)
	Rapid Quenched	600	(316)	27.6	(190)
		800	(427)	26.6	(183)
		1000	(538)	25.7	(177)
		1200	(649)	24.8	(171)
		1400	(760)	23.6	(163)
		1600	(871)	22.4	(154)
		1800	(982)	21.1	(145)

## Average Room Temperature Hardness

Form	Hardness, Rockwell
Sheet	R <sub>B</sub> 93
Plate	R <sub>B</sub> 95

## Average Impact Strength, Plate\*

		V-Notch Impact Strength					
	Room To	emperature	-320°F	(-196°C)			
Condition	ftlb.	Joules	ftlb.	Joules			
Heat-treated at	260*	353*	259*	351*			
2050°F (1121°C)							
Rapid Quenched							
Aged 100 hrs. at	-	-	259*	351*			
500°F (260°C)							
Aged 100 hrs. at	-	-	259*	351*			
1000°F (538°C)							
Aged 100 hrs. at	-	-	87	118			
1000°F (538°C)							
*Specimene did not brook							

\*Specimens did not break.

		nperature	Ultimate Tensile Strength,	Yield Strength at 0.2% Offset,	Elongation in 2 in. (50.8 mm),
Form	°F	°C	Ksi*	Ksi*	%
Sheet,	Room		116	59	57
0.028 - 0.125 in.	200	(93)	110	54	58
(0.71 - 3.2 mm)	400	(204)	102	44	57
thick**	600	(316)	98	42	62
	800	(427)	95	41	67
	1000	(538)	91	40	61
	1200	(649)	85	36	65
	1400	(760)	76	35	63
Plate,	Room		114	54	62
1/4 - 3/4 in.	200	(93)	107	49	65
(6.4 - 19.1 mm)	400	(204)	98	41	66
thick***	600	(316)	95	36	68
	800	(427)	92	35	68
	1000	(538)	88	34	67
	1200	(649)	83	32	69
	1400	(760)	76	31	68
Bar,	Room		111	52	70
1/2 - 2 in.	200	(93)	105	45	73
(12.7 - 50.8 mm)	400	(204)	96	38	74
diameter***	600	(316)	92	34	79
	800	(427)	89	31	79
	1000	(538)	84	29	80
	1200	(649)	80	28	80
	1400	(760)	72	29	77

\* Ksi can be converted to MPa (megapascals) by multiplying by 6.895.
\*\* Average of 10-20 tests.
\*\*\* Average of 16-32 tests.
\*\*\*\* Average of 8-16 tests.

## FABRICATION

#### **Heat Treatment**

Wrought forms of HASTELLOY® C-22® alloy are furnished in the solution heat-treated condition unless otherwise specified. The standard solution heat treatment consists of heating at 2050°F (1121°C) followed by rapid air cooling or water quenching.

Parts which have been hot formed or severely cold formed should be solution heat-treated prior to further fabrication or installation.

#### Forming

C-22 alloy has excellent forming characteristics. Cold forming is the preferred method of forming. Because of its good ductility, it can easily be cold-worked. The alloy is generally stiffer than the austenitic stainless steels. Therefore, more energy is required during cold forming. For further information, please consult the Haynes publication H-2010.

#### Formability

		HASTELLOY	Average Olsen Cup Depth	
Form	Condition	Alloys	in.	mm
Sheet, 0.028 in.	Heat-treated at 2050°F	C-22	0.49	12.4
(0.71 mm) thick	(1121°C), Rapid Quenched	C-276	0.48	12.2
Sheet, 0.028 in.	Aged at 1600°F	C-22	0.49	12.4
(0.71 mm) thick	(871°C), for 1000 hrs.	C-276	0.48	12.2
Sheet, 0.028 in.	Cold Worked 33%	C-22	0.49	12.4
(0.71 mm) thick		C-276	0.48	12.2
Sheet, 0.028 in.	Cold Worked 33% and	C-22	0.49	12.4
(0.71 mm) thick	Aged at 932°F (500°C) for 100 hrs.	C-276	0.48	12.2

### Average Room Temperature Tensile Data, Cold-Worked Sheet

Cold Worked %	Ultimate Tensile Strength, Ksi*	Yield Strength at 0.2% Offset, Ksi*	Elongation in 2 in. (50.8 mm), %
0	116	59	57
10	130	93	39
20	151	127	23
30	170	151	13
40	192	174	9
50	206	183	10
60	222	202	7

### Average Room Temperature Tensile Data, Cold-Worked and Aged\*\* Sheet

Cold Worked %	Ultimate Tensile Strength, Ksi*	Yield Strength at 0.2% Offset, Ksi*	Elongation in 2 in. (50.8 mm), %
0	116	62	73
10	141	110	42
20	165	141	28
40	206	193	15
60	250	244	6

Ksi can be converted to MPa (megapascals) by multiplying by 6.895.
 \*\* Aged 100 hours at 932°F (500°C).

## Average Room Temperature Hardness, Aged Sheet\*

Aging Tempe	erature,	Cold Reduction, %						
°F	(°C)	0	10	20	30	40	50	60
No Agi	ng	R <sub>B</sub> 90	R <sub>c</sub> 24	R <sub>c</sub> 33	R <sub>c</sub> 36	R <sub>c</sub> 40	R <sub>c</sub> 41	R <sub>c</sub> 43
940	(504)	R <sub>B</sub> 94	R <sub>c</sub> 24	R <sub>c</sub> 32	R <sub>c</sub> 37	R <sub>c</sub> 42	R <sub>c</sub> 45	R <sub>c</sub> 48
1010	(543)	R <sub>B</sub> 95	R <sub>c</sub> 26	R <sub>c</sub> 32	R <sub>c</sub> 41	R <sub>c</sub> 44	R <sub>c</sub> 45	R <sub>c</sub> 48
1070	(577)	R <sub>B</sub> 95	R <sub>c</sub> 28	R <sub>c</sub> 32	R <sub>c</sub> 39	R <sub>c</sub> 40	R <sub>c</sub> 44	R <sub>c</sub> 48
1130	(610)	R <sub>B</sub> 93	R <sub>c</sub> 22	R <sub>c</sub> 27	R <sub>c</sub> 33	R <sub>c</sub> 37	R <sub>c</sub> 41	R <sub>c</sub> 45
1200	(649)	R <sub>B</sub> 93	R <sub>c</sub> 21	R <sub>c</sub> 27	R <sub>c</sub> 33	R <sub>c</sub> 37	R <sub>c</sub> 41	R <sub>c</sub> 45
1260	(682)	R <sub>B</sub> 95	R <sub>c</sub> 20	R <sub>c</sub> 25	R <sub>c</sub> 31	R <sub>c</sub> 36	R <sub>c</sub> 41	R <sub>c</sub> 44
1510	(821)	R <sub>B</sub> 94	R <sub>c</sub> 21	R <sub>c</sub> 26	R <sub>c</sub> 32	R <sub>c</sub> 35	R <sub>c</sub> 36	R <sub>c</sub> 37
1770	(966)	R <sub>B</sub> 93	R <sub>c</sub> 21	R <sub>c</sub> 21	R <sub>c</sub> 21	R <sub>c</sub> 23	R <sub>c</sub> 25	R <sub>c</sub> 25
1980	(1082)	R <sub>B</sub> 83	R <sub>B</sub> 83	R <sub>B</sub> 84	R <sub>B</sub> 84	R <sub>B</sub> 83	R <sub>B</sub> 83	R <sub>B</sub> 80

\*Aged 100 hours.

## Average Impact Strength, Aged Plate

Aging Temperature,		Aging Time,		pact Strength (-196°C)
°F	(°C)	hrs.	ftlb.	Joules
1000	(538)	1	259*	351*
		10	259*	351*
		100	259*	351*
1200	(649)	1	259*	351*
		10	259*	351*
		100	99	134
1400	(760)	1	259*	351*
		10	84	114
		100	28	38
1600	(871)	1	118	160
		10	38	52
		100	3	4
1800	(982)	1	114	155
		10	44	60
		100	12	16

\*Specimens did not break.

## WELDING

HASTELLOY® C-22® alloy is readily welded by gas tungsten arc (GTAW), gas metal arc (GMAW), and shielded metal arc (SMAW) welding techniques. Its welding characteristics are similar to those for HASTELLOY C-276 and C-4 alloys. Submerged arc welding is not recommended as this process is characterized by high heat input to the base metal and slow cooling of the weld.

#### **Base Metal Preparation**

The joint surface and adjacent area should be thoroughly cleaned before welding. All grease, oil, crayon marks, sulfur compounds, and other foreign matter should be removed.

#### **Filler Metal Selections**

Matching composition filler metal is recommended for joining C-22 alloy. For gas-tungsten-arc and gas-metal-arc welding, C-22 filler wire (ER NiCrMo-10) is recommended. For shielded metal arc welding, C-22 covered electrodes (ENiCrMo-10; UNS W86022) are recommended.

Detailed fabricating information for C-22 alloy is available in the booklet, <u>Fabrication of</u> <u>HASTELLOY® Corrosion-</u> <u>Resistant Alloys</u> (H-2010) and <u>C-22® Alloy Welding Information</u> (H-2066).

#### Average Transverse Tensile Data, Weldments\*

Form		<u>Test Ten</u> °F	nperature °C	Ultimate Tensile Strength, Ksi**	Yield Strength at 0.2% Offset, Ksi**	Elongation in 2 in. (50.8 mm), %
Sheet,	GTAW	Room		108	61	30
0.125 in. (3.2 mm) thick		1000	(538)	79	40	23
Plate,	GTAW	Room		116	56	60
1/4 in.		1000	(538)	88	36	51
(6.4 mm)	GMAW	Room		111	57	43
thick	(short arc)	1000	(538)	85	39	46
Plate,	GTAW	Room		114	65	47
1/2 in.		1000	(538)	86	45	52
(12.7 mm)		1400	(760)	71	39	30
thick	GMAW	Room		109	63	38
	(short arc)	1000	(538)	82	45	38
		1400	(760)	63	39	25
	GMAW	Room		110	67	37
	(spray)	1000	(538)	80	45	33
		1400	(760)	68	41	27
Plate, 3/4 in. (19.1 mm) thick	SMAW	Room		111	56	58
Plate,	GTAW	Room		106	54	44
1.0 in.	(short arc)	752	(400)	92	38	48
(23.4 mm)	GMAW	Room		109	56	51
thick	(spray)	752	(400)	93	35	59
Plate,	GMAW	Room		109	56	54
1.5 in. (46.1 mm) thick	(short arc)	752	(400)	92	38	59

\*Average of 3-9 tests. \*\* Ksi can be converted to MPa (megapascals) by multiplying by 6.895.

## Average Tensile Data, All-Weld Metal\*

Weld		nperature	Ultimate Tensile Strength,	Yield Strength at 0.2% Offset,	Elongation in 2 in. (50.8 mm),
Туре	°F	°C	Ksi**	Ksi**	%
GTAW	Room		113	76	47
	500	(260)	94	60	52
	1000	(538)	187	57	51
GMAW	Room		113	72	52
(short arc)	500	(260)	94	60	52
	1000	(538)	84	54	55
SMAW	Room		110	74	47
	752	(400)	87	56	49

\*Average of 10-20 tests. \*\*Ksi can be converted to MPa (megapascals) by multiplying by 6.895.

## Average Impact Strength, Weldments

		V-Notch* Impact Strength				
		Room Temperature		-320°F (-196°C)		
Condition		ftlb.	Joules	ftlb.	Joules	
Plate, 1/2 in.	GTAW	148	201	111	150	
(12.7 mm) thick	GMAW (short arc)	135	183	97	131	
	GMAW (spray)	144	195	118	160	
Plate, 3/4 in.	GTAW	148	201	118	160	
(19.1 mm) thick	GMAW (short arc)	121	164	115	156	
	GMAW (spray)	149	202	102	138	
	SMAW	76	103	53	72	

\*Notch was located in the center of the weldment on the transverse edge.

## Typical Bend Test Data, Welded Plate\*

Weld	Face Bend,	Side	Bend	Root Bend,
Туре	2T	2T	1 1/2T	2T
GTAW	Passed	Passed	Passed	Passed
GMAW (short arc)	Passed	Passed	Passed	Passed
GMAW (spray)	Passed	Passed	Passed	Passed
SMAW	Passed	Passed	-	Passed

\*Duplicate specimens, 1/2 in. (12.7 mm) thick. Tested using AWS Specification 5.11 as a guide.

## Room Temperature Tensile Data of Weldments After Thermal Aging

Welding Method	Condition	Specimen	Ultimate Tensile Strength, Ksi*	Yield Strength at 0.2% Offset, Ksi*	Elongation in 2 in. (50.8mm), %
GTAW	As Welded	Unnotched	114	58	60
	Aged 4000 hrs.	Unnotched	114	59	60
	at 842°F (450°C)				
	As Welded	Notched	147	84	-
	Aged 4000 hrs.	Notched	152	85	-
	at 842°F (450°C)				
GMAW	As Welded	Unnotched	106	54	44
	Aged 4000 hrs.	Unnotched	110	55	58
	at 842°F (450°C)				
	As Welded	Notched	146	82	-
	Aged 4000 hrs.	Notched	150	86	-
	at 842°F (450°C)				

\*Ksi can be converted to MPa (megapascals) by multiplying by 6.895.

## Average Impact Strength, Weldments

		V-Notch Impact Strength				
		Room Te	mperature	-320°F	(-196°C)	
Method	Condition	ftlb.	Joules	ftlb.	Joules	
GTAW	As Welded	148	201	118	160	
	Aged 4000 hrs.	124	168	-	-	
	at 842°F (450°C)					
GMAW	As Welded	144	195	106	144	
	Aged 4000 hrs.	124	168	106	144	
	at 842°F (450°C)					

### Dissimilar Weldment Mechanical Data, All-Weld Metal, Room Temperature

Weld Type	Base Metal	Weld Metal	Ultimate Tensile Strength, Ksi*	Yield Strength at 0.2% Offset, Ksi*	Elongation in 2 in. (50.8mm), %	V-Notch Impact Strength ftIb.
GTAW	316L	C-22	115	84	40	121
SMAW	316L	C-22	113	73	41	58
GTAW	904L	C-22	113	74	44	136
SMAW	904L	C-22	110	72	44	61
GTAW	C-22	C-22	113	76	47	148
SMAW	C-22	C-22	113	71	43	60

\*Ksi can be converted to MPa (megapascals) by multiplying by 6.895.

## MACHINING

The following are guidelines for performing typical machining operations upon C-22® alloy wrought stock. Exact details for

specific machining jobs will vary with circumstances of the particular job. Other tool materials not listed here may be suitable for

machining C-22 alloy under various conditions. For further information, please consult Haynes publication H-2010.

### **Recommended Tool Types and Machining Conditions**

Operations	Carbide Tools	High Speed Steel Tools
Drilling	<ul> <li>C-2 grade not recommended, but tipped drills may be successful on rigid setup of no great depth. The web must be thinned to reduce thrust Use 135° included angle on point, Gun drill can be used.</li> <li>Speed: 50 sfm.</li> <li>Oil<sup>2</sup> or water-base<sup>3</sup> coolant. Coolant-feed carbide tipped drills may be economical in compared.</li> </ul>	M-33, M-40 series <sup>1</sup> or T-15: Use short drills, heavy web, 135° crank-shaft, grind points wherever possible. Speed: 10-15 sfm. Feed: 0.001 in. rev. 1/8 in. dia. 0.002 in. rev. 1/8 in. dia. 0.003 in. rev. 1/4 in. dia. 0.005 in. rev. 1/2 in. dia. 0.005 in. rev. 3/4 in. dia. 0.007 in. rev. 1 in. dia.
Normal	some setups. C-2 or C-3 grade: Negative rake square	Use coolant feed drills if possible.
Roughing; Turning or Facing	<ul> <li>C-2 of C-3 grade: Negative rake square insert, 45° SCEA<sup>4</sup>, 1/32 in. nose radius.</li> <li>Tool holder: 5° neg. back rake, 5° neg. side rake.</li> <li>Speed: 90 sfm depending on rigidity of set up, 0.010 in. feed, 0.150 in. depth of cut.</li> <li>Dry<sup>5</sup>, oil, or water-base coolant.</li> </ul>	
Finishing;	C-2 or C-3 grade: Positive rake square	
Turning or Facing	insert, if possible, 45° SCEA, 1/32 in. nose radius. Tool holder: 5° pos. back rake, 5° pos. side rake. Speed: 95-110 sfm, 0.005-0.007 in. feed, 0.040 in. depth of cut. Dry or water-base coolant.	

Water-base coolant should be premium quality, sulforchlorinated with externe pressure additives. Dilute with water to make 15:1 mix. Water-base coolant may cause chipping and rapid failure of carbide tools in interrupted cuts. SCEA - Side cutting edge angle or lead angle of the tool. 3


4

At any point where dry cutting is recommended, an air jet directed on the tool may provide substantial tool life increase. A water-base coolant mist may also be 5 effective.


## SERVICE CENTER INFORMATION

## Service and Availability are Standard at Haynes International.

Our global service centers stock millions of pounds of high-performance corrosion-resistant and high-temperature alloys. Whether you need on-demand delivery of finished goods, end-use technical support or a partner with global presence, Haynes International provides value far beyond the alloys themselves.




Corrosion-resistant and high-temperature alloy plate is stocked in several of our global service centers and ready for immediate delivery.



Our state-of-the art laser is one of many of our specialized equipment that provides precision detail.



Our LaserQC<sup>®</sup> equipment accurately maps out parts for duplication.



Value-added services such as near-net shaped and laser-cut parts can be cut in various sizes to specific drawings and specifications to reduce your labor time and material waste.

# STANDARD PRODUCTS



HASTELLOY <sup>®</sup> Family of Corrosion-Resistant Alloys				
B-3 <sup>®</sup> , C-4, C-22 <sup>®</sup> , C-276, C-2000 <sup>®</sup> , C-22HS <sup>®</sup> , G-30 <sup>®</sup>	<sup>0</sup> , G-35 <sup>®</sup> , G-50 <sup>®</sup> , HYBRID-BC1 <sup>™</sup> , and N			
HASTELLOY Family of Heat-Resistant All	oys			
S, W, and X				
HAYNES <sup>®</sup> Family of Heat-Resistant Alloys				
25, R-41, 75, HR-120 <sup>®</sup> , HR-160 <sup>®</sup> , 188, 214 <sup>®</sup> , 230 <sup>®</sup> , 230-W <sup>®</sup> , 242 <sup>®</sup> , 263, 282 <sup>®</sup> , 556 <sup>®</sup> , 617, 625, 65SQ <sup>®</sup> , 718, X-750, MULTIMET <sup>®</sup> , NS-163 <sup>™</sup> , and Waspaloy				
Corrosion-Wear Resistant Alloy	Wear-Resistant Alloy			
ULTIMET®	6B			
HAYNES Titanium Alloy Tubular				
Ti-3AI-2.5V				
Standard Forms: Bar, Billet, Plate, Sheet, Strip,	Coils, Seamless or Welded Pipe & Tubing,			

Pipe Fittings, Flanges, Fittings, Welding Wire, and Coated Electrodes

Properties Data: The data and information in this publication are based on work conducted principally by Haynes International, Inc. and occasionally supplemented by information from the open literature, and are believed to be reliable. However, Haynes does not make any warranty or assume any legal liability or responsibility for its accuracy, completeness, or usefulness, nor does Haynes represent that its use would not infringe upon private rights. Any suggestions as to uses and applications for specific alloys are opinions only and Haynes International, Inc. makes no warranty of results to be obtained in any particular situation. For specific concentrations of elements present in a particular product and a discussion of the potential health affects thereof, refer to the Material Safety Data Sheet supplied by Haynes International, Inc. All trademarks are owned by Haynes International, Inc.

#### **Global Headquarters**

1020 West Park Avenue P.O. Box 9013 Kokomo, Indiana 46904-9013 (USA) Phone: 1-800-354-0806 or (765) 456-6012 Fax: (765) 456-6905 www.haynesintl.com

#### 050907

For your local sales office or service center, please call or visit our website.